



White Level

Name:

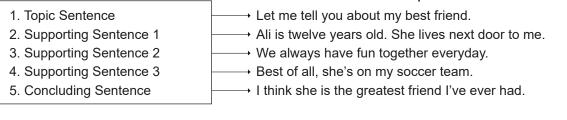
Date:

Paragraph Worksheet for Writing & Speaking

Paragraphs are groups of sentences that have a single idea. A paragraph typically includes:

Structure of a paragraph

For example:



- Topic Sentence:
- Supporting Sentence:
- Concluding Sentence:
- Write a sentence that states the main idea or topic of a paragraph.
- Write facts or descriptions that relate to the topic.
 - Re-word the introduction to sum up the ideas in the paragraph to bring it to a close.

TOPIC: What are you really good at?

- Tip: What is your talent?
 - When did you find out that you are good at it?
 - Talk about an example of when you used this talent. When and where was it? Did others know about it? How did others feel about it?
 - Does it make you feel proud of yourself?
 - What do you want to be when you grow up? Will you use your talent?

Sample:

- Topic Sentence: I am really good at playing soccer.
- Supporting Sentences: My teacher told me I would be the best soccer player on my soccer team if I joined. Then he asked me to join my school's soccer team. I joined the team, and became a striker. I scored many goals. I scored the winning goal in the final of the competition held between elementary schools this year. I became the man of the match. It was a very exciting moment. My teacher and my parents were very happy for me. I was very happy, too. I felt proud of myself.
- Concluding Sentences: I want to be a soccer player when I grow up so that I can use my talent.



Speaking

Topic: What are you really good at?

Direction - See the sample paragraph on the left page, rewrite it with your opinion

- Please record without a manuscript and then submit it to your teacher


Supporting Sentences	My teacher to	old me I would be the best soccer player on my soccer			
	team (). Then he asked me to join my school's soccer			
	team. I joined the team, and became a striker. I scored many goals.				
	I scored the v	vinning goal in the final of the competition held between			
	elementary schools this year. I became the man of the match. It was				
	(). My teacher and my parents were			
	very happy for me. I was very happy, too. I felt (
).				

Closing Sentences I want to be a soccer player when I grow up so that I can use my talent.

Speaking Report

Teacher's Signature:			Please make a $$ if a student achieves this.				
	0%	40%	60%	70%	80%	90%	100%
Stayed on Topic							
Structure (Main ideas, examples, closing)							
Fluency/Speed							
Vocabulary & Grammar							
Speak out Loud (Say Your Words Clearly)							
Eye Contact							
Expression/Posture (Read with energy, be alive!) (Confident(chin and back up)							
Teacher's Comment							





White Level

Name:

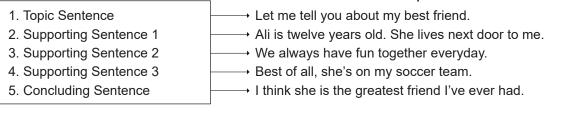
Date:

Paragraph Worksheet for Writing & Speaking

Paragraphs are groups of sentences that have a single idea. A paragraph typically includes:

Structure of a paragraph

For example:



- Topic Sentence:
- Supporting Sentence:
- Concluding Sentence:
- Write a sentence that states the main idea or topic of a paragraph.
- Write facts or descriptions that relate to the topic.
 - Re-word the introduction to sum up the ideas in the paragraph to bring it to a close.

TOPIC: What are you really good at?

Tip:

- What is your talent?					
Possible answer: I am good at					
- When did you find out that you are good at it? Possible answer: I found out					
 Talk about an example of when you used this talent. When and where was it? Did others know about it? How did others feel about it? 					
Possible answer: I					
- Does it make you feel proud of yourself? Possible answer: I felt					
- What do you want to be when you grow up? Will you use your talent? Possible answer: I would					





Speaking

Topic: What are you really good at?

Direction -Write with your own ideas and then give a 1-minute speech.

Topic Sentence	lam	
Supporting Sentences	Му	
Closing Sentences	l would	

Speaking Report

Teacher's Signature:			Please make a $$ if a student achieves this.				
	0%	40%	60%	70%	80%	90%	100%
Stayed on Topic							
Structure (Main ideas, examples, closing)							
Fluency/Speed							
Vocabulary & Grammar							
Speak out Loud (Say Your Words Clearly)							
Eye Contact							
Expression/Posture (Read with energy, be alive!) (Confident(chin and back up)							
Teacher's Comment							